

Iron Plains® Round

Drop-In/Under-Mount Bathroom Sink K-20211

Features

- Small round basin.
- Overflow drain.

Material

KOHLER® enameled cast iron.

Installation

- No faucet holes; requires wall- or counter-mount faucet.
- Drop-in or undermount.

Recommended Products/Accessories

K-23726 Drain treatment K-23725 Cast iron cleaner

Included Components

Additional Components: 1193643 Basin clamps



ADA	CSA	B651	ОВС
-----	-----	------	-----

Codes/Standards

ASME A112.19.1/CSA B45.2 ADA ICC/ANSI A117.1 CSA B651 OBC

Lifetime Limited Warranty for KOHLER® Cast Iron Components

See website for detailed warranty information.

Available Colors/Finishes

Color tiles intended for reference only.

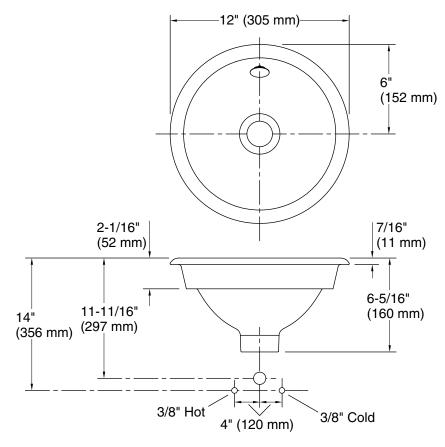
Color	Code	Description	
	0	White	
	FF	Sea Salt™	
	96	Biscuit	
	NY	Dune	
	K4	Cashmere	
	FT	Basalt	
	KA	Black 'n Tan	
400	7	Black Black™	
	GRL	Grey Lavender	
14-6	DGB	Indigo Blue	
	PLM	Black Plum	

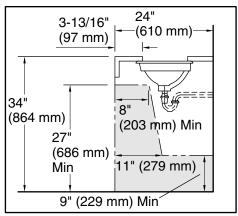




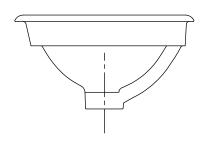
Iron Plains® Round

Drop-In/Under-Mount Bathroom Sink K-20211





Recommended ADA Installation



Technical Information

All product dimensions are nominal.

Installation: Drop-in, Under-mount

Bowl area: Length: 10-13/16" (275 mm)

Width: 10-13/16" (275 mm) Bowl depth: 4-1/2" (115 mm)

Water depth: 3-1/16" (77 mm)

Drain hole: 1-3/4" (44 mm)

Template: 1319047-7, required, included

Notes

Install this product according to the installation instructions.

Countertop manufacturer or cutter must use the cut-out template provided with the product, or a current one provided by Kohler Co. (call 1-800-43-FOCUS). Kohler Co. is not responsible for cut-out errors when the incorrect cut-out template is used.

ADA, OBC, CSA B651 compliant when installed to the specific requirements of these regulations.

